# Learning Language Arts Artnough Literature

# THE GREEN STUDENT ACTIVITY BOOK 3rd Edition

By

Diane Welch

and

Susan Simpson



#### The Learning Language Arts Through Literature series:

The Blue Book - 1st Grade Skills

The Red Book - 2nd Grade Skills

The Yellow Book - 3rd Grade Skills

The Orange Book - 4th Grade Skills

The Purple Book - 5th Grade Skills

The Tan Book - 6th Grade Skills

The Green Book - 7th Grade Skills

The Gray Book - 8th Grade Skills

The Gold Book - World Literature - High School Skills

The Gold Book - American Literature - High School Skills

The Gold Book - British Literature - High School Skills

*Our thanks to Debbie Ward for her work on the 3<sup>rd</sup> edition of this book.* 🗷

Scripture taken from the NEW AMERICAN STANDARD BIBLE ® ©Copyright The Lockman Foundation 1960, 1962, 1963, 1968, 1971, 1972, 1973, 1975, 1977 Used by Permission.

Copyright ©1998 by: Common Sense Press of Melbourne LLC 3121 Skyway Circle, Suite A Melbourne, FL 32934 www.commonsensepress.com

All rights reserved. No part of this book may be reproduced in any form without written permission from Common Sense Press.

Cover Design: Kate White, 2017 Cover art: Val Iva/Bigstock.com

Printed in the United States of America.

Rev 09/2018 Printed 10/2017

ISBN: 978-1-929683-46-8

### Message to the Student

Welcome to Learning Language Arts Through Literature. This is The Green Student Activity Book where you will record your answers to the questions in The Green Teacher Book. Throughout your Student Activity Book you will find blank Notes pages. Use these pages to record skills which need to be reviewed.

You will enjoy learning language arts as you read good books and practice your writing skills in fun and creative ways. Remember, any skill may seem difficult at first, but as you complete each day's work, you will get better.

Enjoy yourself this year while *Learning Language Arts Through Literature*.



#### Teacher's Note

This Green Student Activity Book is a companion to The Green Teacher Book from the Learning Language Arts Through Literature series. Not intended to be used independently, the complete information, material, and answer keys you need to teach are found in The Green Teacher Book, also sold by Common Sense Press. Look for these and other Common Sense Press products at book stores, online, or contact us at www.commonsensepress.com.

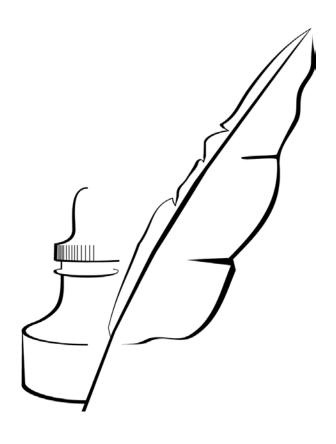
#### **Table of Contents**

 '	_	_	_		_	_	7
$\sim$	1	-			_		
$\overline{}$			_	_	_		_

	Page
Lesson 1 Dictation Lesson Black Beauty	1
Lesson 2 Dictation Lesson Black Beauty	13
Lesson 3 Dictation Lesson Black Beauty	26
Assessment 1 (Lessons 1-3)	39
Poetry Unit	43
Lesson 4 Poetry Appreciation	44
Lesson 5 Imagery	48
Lesson 6 Structural Poems	58
Lesson 7 Writing Poetry Using a Model	62
Lesson 8 Psalms	70
Lesson 9 Finishing Up	76
Assessment 2 (Lessons 4-9)	84
Lesson 10 Dictation Lesson The Borrowers	89
Lesson 11 Dictation Lesson The Borrowers	102
Lesson 12 Dictation Lesson The Borrowers	114
Assessment 3 (Lessons 10-12)	128
Lessons 13-15 Book Study A Star of Light	134
Assessment 4 (Lessons 13-15)	158
Lesson 16 Dictation Lesson Devil in Print	162
Lesson 17 Dictation Lesson Devil in Print	174
Lesson 18 Dictation Lesson Around the World in Eighty Days	185
Assessment 5 (Lessons 16-18)	199

Lessons 19-21 Short Story Unit	202
Assessment 6 (Lessons 19-21)	213
Lesson 22 Dictation Lesson Eight Cousins	216
Lesson 23 Dictation Lesson Eight Cousins	235
Assessment 7 (Lessons 22-23)	250
Lessons 24-27 Book Study B The Mysterious Benedict Society	253
Assessment 8 (Lessons 24-27)	265
Lesson 28 Dictation Lesson Psalm 1	269
Lesson 29 Dictation Lesson The Story of the Treasure Seekers	281
Lessons 30-32 Book Study Much Ado About Nothing	292
Lessons 33-36 Research Unit	334
Assessment 9 (Lessons 28-36)	346
Appendix	349
Prefixes	350
Suffixes	351
Roots	352
Common Irregular Verb Forms	355
Spelling Rules	359
Capitalization Rules	360
Comma Rules	361
Personal Spelling List	363
Bibliography	365

## DICTATION LESSONS



,	
	Notes



Squire Gordon's Park skirted the village of Birtwick. It was entered by a large iron gate, at which stood the first lodge. Then you trotted along on a smooth road between clumps of large old trees, then another lodge and another gate which brought you to the house and the gardens. Beyond this lay the home paddock, the old orchard, and the stables. There was accommodation for many horses and carriages, but I need only describe the stable into which I was taken. This was very roomy, with four good stalls. A large swinging window opened into the yard, which made it pleasant and airy.

Black Beauty by Anna Sewell

Day 1	a.	Take the literature passage from dictation. Proofread, looking for any spelling or punctuation errors.

Anna Sewell (1820 - 1878) was born into a strict Quaker home where she was educated by her mother and father. At the age of 14, she was injured in a fall and left a cripple for the rest of her life. During the final days of her illness, she was confined to her home and began to write *Black Beauty*, her only book. Her reason for writing the book: "Perhaps it might make men a little kinder to their faithful horses." *Black Beauty* was published in 1877, and Anna lived just long enough to hear of its success.

b.	List any misspelled words to study this week or use the following
	suggested list: lodge, trotted, accommodation, carriages, acknowledge,
	business, fascinating, conscience.

If a word has a soft /g/	sound following a	a single short	vowel, the	/ <b>g</b> / sound
is often spelled <b>dge</b> .				

Spel		
	$\sim$	

Words with a soft /g/ sound preceded by a single short vowel will often be spelled with dge.

Write the following words, and underline **dge.** Say the words aloud as you write them.

lodge	dodge	ledge
fudge	badger	ridge
midget	fridge	abridge

**Day 2** a. Look at this word: *enter*.

The word *enter* is called a **base** or **root word**. Sometimes a letter or a group of letters is added to a word.

2

Look at this word: entered.

The letters **-ed** have been added to the end of the base word. This is called a suffix. A **suffix** is a letter or a group of letters added to the end of a base or root word. The suffix will often tell you what part of speech the word is.

Lesson 1

Ex: music – noun musician – noun musical – adjective musically – adverb

b. Before you add a suffix beginning with a vowel, like **-ed**, look at the word. If the word ends with one vowel and one consonant, double the consonant before you add the suffix.

#### **Spelling Tip**

Words like *trot* which end with one vowel and one consonant need a double consonant before adding a suffix beginning with a vowel.

c. Add the suffix **-ed** and **-ing** to the following words. Say the words aloud as you write them.

Ex: trot	<b>-ed</b> trot <b>ted</b>	<b>-ing</b> trot <b>ting</b>
1) stop		
4) jog		

d. Human beings are born with a need to communicate with one another. Writing and speaking are the most common forms of communication and both depend upon words. When we combine words into meaningful patterns we are able to communicate. To make sure we are expressing our thoughts clearly we must learn how to write good sentences and punctuate them properly.

A **complete sentence** expresses a complete thought and is made up of two main parts: a subject and a predicate. The **complete subject** is the part which tells who or what the sentence is about. The **complete predicate** is the part that tells something about the subject.

e. Read the first sentence in the literature passage. The sentence is about *Squire Gordon's Park. Squire Gordon's Park* is the complete subject.

Underline the complete subject in each of the following sentences. Remember, the complete subject tells who or what the sentence is about. Ex: The stable was roomy.

- 1) A tall, broad man stepped forward.
- 2) The master backed me a little.
- 3) My new master was an unmarried man.
- 4) My feet slipped from under me.
- 5) We stopped at the hotel.
- f. What does the first sentence in the literature passage tell you about *Squire Gordon's Park*?

This is called the complete predicate. The complete predicate tells something about the subject. Predicate means *to proclaim* or *tell*.

g. Look at the sentences you worked with in **2e**. Draw a vertical line after the complete subject. Everything to the right of the line is the complete predicate.

Ex: The stable / was roomy.

- h. Practice dividing sentences between the complete subject and complete predicate in your easy-reading books.
- i. Write your own sentences and divide.

j. Use the following sentences, and draw a vertical line to separate the complete subject and complete predicate.

Ex: The frightened dog / ran away.

- 1) The bright stars twinkled above.
- 2) A single rose was still on the bush.
- 3) The boy laughed loudly.
- 4) Her eyes snapped angrily.
- 5) The day is clear and bright.
- Day 3 a. The complete subject will always contain a noun or pronoun. A **noun** is a person, place, thing, or idea. *Boy, state, cup,* and *love* are examples of **common nouns**. *Robert* names a particular boy and *Arkansas* names a particular state. These words are called **proper nouns**. Proper nouns always begin with a **capital letter**. (Pronouns will be discussed in **3e**.)

Ex: planet – Jupiter (name of a particular planet) girl – Sandra (name of a particular girl) day of the week – Tuesday (name of a particular day)

Note: Capitalize the months, but not the seasons.

- b. Write a proper noun for the following common nouns.
  - 1) month \_\_\_\_\_
  - 2) country \_\_\_\_\_
  - 3) woman \_\_\_\_\_
  - 4) dog \_\_\_\_\_
  - 5) city \_\_\_\_\_

c. Look at the following sentence.

*The young boy / jumped for joy.* 

The left side of the sentence is called the complete subject. What is the main word in the complete subject which names a person, place, thing, or idea? *Boy* is the simple subject. The **simple subject** will always be a noun or pronoun without any describing words.

d. Underline the simple subject in the following sentences.

Ex: The <u>stable</u> / was roomy.

- 1) A tall, broad man / stepped forward.
- 2) The master / backed me a little.
- 3) My new master / was an unmarried man.
- 4) My feet / slipped from under me.
- e. Look at the following sentence.

*We / stopped at the hotel.* 

There is only one word in the complete subject of this sentence. Underline it. This is a pronoun. A **pronoun** is a word which takes the place of a noun. Look at the Personal Pronoun Chart.

PERSONAL PRONOUNS					
Singular					
	Subjective	Possessive	Objective		
1st person	I	my, mine	me		
2nd person	you	your, yours	you		
3rd person	she/ he/ it	her, hers/ his/ its	her/ him/ it		
	Plu	ral			
	Subjective Possessive Objective				
1st person	we	our, ours	us		
2nd person	you	your, yours	you		
3rd person	they	their, theirs	them		

- f. List the personal pronouns found in the literature passage.
- g. Review your spelling words.
- **Day 4** a. Just as the complete subject contains a simple subject, the complete predicate contains a simple predicate. The simple predicate is called the **verb**. The verb gives the sentence meaning by telling us something about the subject. A verb expresses action or a state of being. When a verb shows what a person or thing does, it is called an **action verb**. Action verbs are words such as *run*, *laugh*, or *trust*. A simple way of finding the action verb is to see if the verb sounds right in the following blanks:

He \_\_\_\_\_ s. He is \_\_\_\_ ing. Ex: He wanders. He is wandering.

- b. Using this exercise, underline the action verb twice in the first sentence of the literature passage.
- c. When a verb shows what a person or thing is being, it is called a **being verb** (often called a state of being verb).

Being Verbs						
am	is	are	was			
were	be	being	been			

- d. Look at the following sentences. Underline the verb twice in each sentence. Write if they are action verbs (AV) or being verbs (BV).
  - 1) A tall, broad man stepped forward. \_\_\_\_\_
  - 2) The master backed me a little. \_\_\_\_\_
  - 3) My new master was an unmarried man. \_\_\_\_\_
  - 4) My feet slipped from under me. \_\_\_\_\_
  - 5) We stopped at the hotel. \_\_\_\_\_

e.	Underline the simple subject once and underline the verb twice in the following sentences. Write if they are action (AV) or being verbs (BV).
	1) The bright stars twinkled above
	2) A single red rose was still on the bush
	3) The boy laughed loudly
	4) Her eyes snapped angrily
	5) The day is clear and bright.
f.	Spelling test

- **Day 5** a. Using a separate sheet of paper, take the literature passage from dictation.
  - b. Practice finding the complete subject and complete predicate in your easy-reading books. Then find the simple subject and verb for those sentences. Is the verb action or being?
  - c. Write five sentences dividing between the complete subject and complete predicate. Underline the simple subject once and underline the verb twice. Is the verb action or being?
  - d. Choose skills from the *Review Activities*.
  - e. Say That Again!

An effective way to strengthen reading comprehension as well as improve your writing skills is through narration. Narrating is telling in your own words what you read. Read the passage and then write a narration or summary of what you read providing as much detail as you remember.

The Prince and the Pauper is a novel by American author Mark Twain. It was published in 1881 and tells the story of two boys – Tom Canty,

Black Beauty Lesson 1

born in a gutter, neglected and unloved and Edward Tudor, the much loved heir to the throne of England. After meeting one day, the prince longs for the freedom Tom enjoys and Tom envies the wealth and comfort of the Prince. As an experiment they exchange clothes and are amazed to find that they look exactly alike. A series of events traps each boy in their mistaken identities. The following excerpt tells of how the boys met:

Poor little Tom, in his rags, approached, and was moving slowly and timidly past the sentinels, with a beating heart and a rising hope, when all at once he caught sight through the golden bars of a spectacle that almost made him shout for joy. Within was a comely boy, tanned and brown with sturdy outdoors sports and exercises, whose clothing was all of lovely silks and satins, shining with jewels; at his hip a little jeweled sword and dagger; dainty buskins on his feet, with red heels; and on his head a jaunty crimson cap, with drooping plumes fastened with a great sparkling gem. Several gorgeous gentlemen stood near-his servants, without a doubt. Oh! he was a prince-a prince, a living prince, a real prince – without the shadow of a question; and the prayer of the pauper boy's heart was answered at last.

Tom's breath came quick and short with excitement, and his eyes grew big with wonder and delight. Everything gave way in his mind instantly to one desire: that was to get close to the prince, and have a good, devouring look at him. Before he knew what he was about, he had his face against the gate-bars. The next instant one of the soldiers snatched him rudely away, and sent him spinning among the gaping crowd of country gawks and London idlers. The soldier said:

"Mind thy manners, thou young beggar!"

The crowd jeered and laughed; but the young prince sprang to the gate with his face flushed, and his eyes flashing with indignation, and cried out:

"How dar'st thou use a poor lad like that! How dar'st thou use the king my father's meanest subject so! Open the gates, and let him in!"

You should have seen that fickle crowd snatch off their hats then. You should have heard them cheer, and shout, "Long live the Prince of Wales!"

The soldiers presented arms with their halberds, opened the gates, and presented again as the little Prince of Poverty passed in, in his fluttering rags, to join hands with the Prince of Limitless Plenty. Edward Tudor said:

"Thou lookest tired and hungry; thou'st been treated ill. Come with me." Half a dozen attendants sprang forward to – I don't know what; interfere, no doubt. But they were waved aside with a right royal gesture, and they stopped stock still where they were like so many statues. Edward took Tom to a rich apartment in the palace, which he called his cabinet. By his command a repast was brought such as Tom had never encountered before except in books. The prince, with princely delicacy and breeding, sent away the servants, so that his humble guest might not be embarrassed by their critical presence; then he sat near by, and asked questions while Tom ate.

· ·	Vrite a summary of this passage from <i>The Prince and the Pauper</i> .

f. Enrichment
Find the possessive personal pronouns in the puzzle below and circle them. They are read down or across.

b	y	0	u	a	r	e	h	e	S	h	e
0	0	u	y	e	m	y	i	a	e	e	y
a	u	r	0	m	i	0	S	r	e	r	e
t	h	e	i	r	n	u	a	i	t	S	0
0	t	h	e	y	e	r	y	0	u	r	S

10

#### **Review Activities**

1.	Separate the sentences with a vertical line between the complete subject and complete predicate. Underline the simple subject once and underline the verb twice. Write if they are action verbs ( <b>AV</b> ) or being verbs ( <b>BV</b> ).
	a. The silvery moon shone brightly
	b. My favorite hobby is coin collecting
	c. Red lights flashed
	d. I laughed at my own mistakes
	e. The raging river devastated the village
	f. The small cat hissed at the strange dog
	g. My bicycle is red
	h. The girl kicked the ball
	i. His mother turned off the light
	j. A loud noise pierced the night.
2.	Write the following sentences replacing the underlined words with a proper noun.
	a. The boy rafted down the river.
	b. Neal went to Richmond with the boys.
	c. The children will be in the play.
	d. I hope the girls remember their lines.

e. The boys played volleyball. 3. Replace the bolded words with the correct pronoun. a. Bill treated Steve and Adam to an ice cream cone. b. Steve and Adam thanked Bill. c. Adam borrowed Steve's bicycle. d. Bill and I ate dinner outside. e. Bill went to Steve and Adam's house. 4. a. Write a sentence using a being verb. b. Write a sentence using an action verb.



John seemed very proud of me. He used to make my mane and tail almost as smooth as a lady's hair, and he would talk to me a great deal. Of course, I did not understand all he said, but I learned more and more to know what he meant, and what he wanted me to do. I grew very fond of him. He was so gentle and kind. He seemed to know the tender places, and the ticklish places. When he brushed my head, he went as carefully over my eyes as if they were his own, and never stirred up any ill-temper.

Black Beauty by Anna Sewell

Day 1	a.	Take the literature passage from dictation. spelling or punctuation errors.	Proofread, looking for any

<b>2</b> 1	tudy this week or use the following y, stirred, understand, masterful, existence,

**Note**: Remember that the suffix **-ful** is spelled with only one **l**.

#### **Spelling Tip**

When adding -ful to a word ending with a consonant and y, change the y to i before adding -ful, otherwise just add -ful.

c. Add the suffix. Say the words aloud as you write them.

Ex: care Ex: play Ex: beauty	<u>-ful</u> care <b>ful</b> play <b>ful</b> beaut <b>iful</b>		<ul><li><u>-fully</u></li><li>carefully</li><li>playfully</li><li>beautifully</li></ul>
1) plenty			
2) bounty			
3) wonder			
4) color			
5) joy			
d. In Lesson	1, you learned about pronoun	s. Do	you remember the definition

of a pronoun?

Black Beauty Lesson 2

e. The noun that a pronoun replaces is called the **antecedent**. Without pronouns the literature passage would be very awkward to read. Read the passage substituting the appropriate antecedent for the pronouns used. Ex: John seemed very proud of *Black Beauty*. *John* used to make *Black Beauty's* mane...

a. As you learned in Lesson 1, sentences can be divided into two main parts

 the complete subject and the complete predicate. The complete subject will always have a noun or pronoun as the simple subject. The complete predicate will always contain a verb. Read the following sentence:

John did seem very proud of me.

*John* is the subject. The verb is *did seem*. A verb may consist of more than one verb. This is called a verb phrase. A **verb phrase** contains one main verb and one or more **helping verbs**. Sometimes a verb phrase may be separated by another word.

Ex: Jim has not left.

The following are some common helping verbs. Being verbs may also be used as helping verbs. It will help you to memorize these.

Common Helping Verbs					
have	has	had	do	does	
did	shall	will	should	would	
may	might	must	can	could	

Being Verbs					
am are be	is were being	was been			

- b. Underline the verbs twice in the following sentences. Some sentences may contain a verb phrase. Circle the helping verbs.
  - 1) John brushed my hair.
  - 2) He had made it like a lady's hair.
  - 3) He would talk to me a great deal.
  - 4) John had spoken kindly to me.
- c. Using the sentences in 2b, box all the pronouns.

	d.	Using the same sentences in <b>2b</b> , list all the nouns. Beside each noun write if it is a common noun ( <b>CN</b> ) or proper noun ( <b>PN</b> ).					
Day 3	a.	Look at the second sentence in the literature passage. Why do you think <i>lady's hair</i> is written with an apostrophe <b>s</b> (' <b>s</b> )?					
		For a noun to show possession, you must add an apostrophe s ('s). This is called a singular possessive noun.					
	b.	Complete the following by making possessive nouns.  Ex: hair belonging to the lady – lady's hair					
		1) mane belonging to the horse					
		2) eyes belonging to the man					
		3) book belonging to John					
	c.	To make a possessive noun of plural words ending with <b>s</b> , usually just add an apostrophe ('). This is called a <b>plural possessive noun</b> .					
		Complete the following by making plural possessive nouns. Ex: the room belonging to the boys – boys' room					
		1) desks belonging to the teachers					
		2) food belonging to the animals					
		Some nouns form their plural by changing completely. These words are <b>irregular</b> and form their plural possessive by adding an apostrophe s ('s). Ex: the dog belonging to more than one child – children's dog					

d	Complete the following by making plural possessive nouns.	
	1) the hole belonging to more than one mouse	
	2) the jackets belonging to more than one man	
	3) the cars belonging to more than one woman	
е	In Lesson 1 you learned to capitalize all proper nouns such as names of people, countries, days of the week, etc. Also capitalize the <b>titles of people</b> which come before or after the name. Capitalize initials and punctuate with a <b>period</b> after <b>abbreviations</b> and <b>initials</b> . If the title com after the name, add a comma after the name.  Ex: Mr. John Chang  Dr. Selma Dugan  Mrs. T. M. Lindberg  Samuel Kowalski, Esq.  (Notice the comma when the title comes after the name.)	es
f	Capitalize and punctuate the following.  1) sir issac newton	
	2) jonathan kimble jr	
	3) dr j t scott	
g	When writing the <b>title of a book</b> , capitalize the first word and every other important word. If the title is handwritten, underline it. If it is computer generated, use italics.	r
h	Capitalize and underline the following titles of books.  Ex: Last of the Mohicans – handwritten  Last of the Mohicans – computer generated	
	1) the adventures of huckleberry finn	
	2) all creatures great and small	_
	3) where the lilies bloom	

i.	You	have learned to cap	italize proper nouns. When referring to prope	r
	noun	s of more than one	word, capitalize each important word.	
	Ex:	Amazon River	Lakeside Community Center	
		Mount Everest	Rawlings & Company	
		Red Sea		

- j. Capitalize the proper nouns.
  - 1) yellow river \_\_\_\_\_
  - 2) lake superior \_\_\_\_\_
  - 3) caspian sea \_\_\_\_\_
  - 4) civil war \_\_\_\_\_
  - 5) united states of america \_\_\_\_\_
- k. Review your spelling words.
- **Day 4** a. Today you will begin learning how to diagram the basic parts of a sentence. There are several reasons why learning to diagram sentences will be beneficial to you.

First, for those of you who enjoy puzzles, diagramming sentences will make learning sentence parts more enjoyable. Secondly, the visual analysis of a sentence will be helpful in learning a second language. Although the sentence structure may vary for this new language, a clear understanding of terminology and a concept of the parts of speech in our language will help you comprehend the grammar of the new language.

Note: For the next few lessons, the words which are to be diagrammed will always be bolded. You will eventually learn how to diagram complete sentences.

Since the foundation of a sentence is the simple subject and the simple predicate (verb), we will always start diagramming sentences with these two parts as follows:

sub	iect	verb

18

Black Beauty Lesson 2

Note: Always diagram the helping verbs with the verb.

Henceforth, the simple subject and simple predicate will be referred to as the subject and verb.

- b. Diagram only the subject and verb of the following sentences. The subject and verb are bolded.
- 1) A tall, broad **man stepped** forward.
- 2) The **master backed** me a little.

3) My new **master was** an unmarried man. 4) My **feet slipped** from under me.

- 5) We stopped at the principal hotel.
- c. Diagram only the subject and verb in these sentences. The subject and verb are bolded.
- 1) **John seemed** very proud of me.
- 2) **I grew** very fond of him.

3) **He was** so gentle and kind.

d. Spelling test	

- **Day 5** a. Using a separate piece of paper, take the literature passage from dictation.
  - b. Locate and diagram only the subject and verb of sentences in your easy-readers. If you are not sure about a sentence in your easy-readers, skip it and go on to another. Some questions will be cleared up in future lessons.
  - c. Write your own sentences and then diagram the subject and verb.
  - d. Choose skills from the Review Activities.
  - e. Say That Again!
    Write a summary of the following passage from *The Prince and the Pauper*:

Return we within the Guildhall. Suddenly, high above the jubilant roar and thunder of the revel, broke the clear peal of a bugle-note. There was instant silence – a deep hush; then a single voice rose – that of the messenger from the palace – and began to pipe forth a proclamation, the whole multitude standing, listening. The closing words, solemnly pronounced were:

"The king is dead!"

The great assemblage bent their heads upon their breasts with one accord; remained so, in profound silence, a few moments, then all sunk upon their knees in a body, stretched out their hands towards Tom, and a mighty shout burst forth that seemed to shake the building:

"Long live the king!"

Poor Tom's dazed eyes wandered abroad over this stupefying spectacle, and finally rested dreamily upon the kneeling princesses beside him a moment, then upon the Earl of Hertford. A sudden purpose dawned in his face. He said, in a low tone, at Lord Hertford's ear:

"Answer me truly, on thy faith and honor! Uttered I here a command, the which none but a king might hold privilege and prerogative to utter, would such commandment be obeyed, and none rise up to say me nay?" "None, my liege, in all these realms. In thy person bides the majesty of England. Thou art the king – thy word is law."

Tom responded, in a strong, earnest voice, and with great animation:

"Then shall the king's law be law of mercy, from this day, and never more be law of blood! Up from thy knees and away! To the Tower and say the king decrees the Duke of Norfolk shall not die!"

The words were caught up and carried eagerly from lip to lip far and wide over the hall, and as Hertford hurried from the presence, another prodigious shout burst forth: "The reign of blood is ended! Long live Edward king of England!"

£	Enrichment
1.	Emichinent
	B 1 1 111 1011 111 1 11
	Read each verb below and fill in the blank with an appropriate noun.
	read each vers sere warm in the stank with an appropriate hour.
	rumbles
	rumbles
	hovers
	hovers

drones

	_ intrigues
	giggles
	shudders
	_ instructs
	_ melts
Illustrate two of the	he phrases above.

Write three more noun/verb phrases of your own. Use unusual verbs as much as possible.

#### **Review Activities**

1.	Circle the pronouns. Write the words to which the pronouns refer.
	a. Heather lost her wallet.
	b. Carl looked for her wallet but couldn't find it.
	c. Heather asked her mother if she saw it.
	d. Terry and Lynn found it at their house.
	e. Heather thanked them.
2.	Underline the verb phrase and circle the helping verb.
	a. Chris has been waiting a long time.
	b. He did not know you left.
	c. I am reading a book.
	d. You could have come with me.
	e. Jeremy has been sleeping all night.
3.	Write the correct possessive noun.
	a. kayak belonging to the boys
	b. lunchroom belonging to the teachers
	c. bicycle belonging to the child
	d. umbrella belonging to Jane
	e garden belonging to Jenny

4.	Capitalize	and	punctuate	the	following.
----	------------	-----	-----------	-----	------------

a. swiss family robinson (title of a book) \_\_\_\_\_

b. around the world in eighty days (title of a book) \_\_\_\_\_

c. robert williams jr \_\_\_\_\_

d. mr thomas riveras \_\_\_\_\_

e. dr j d lang \_\_\_\_\_

#### 5. Capitalize the proper nouns.

a. rocky mountains \_\_\_\_\_

b. red sea \_\_\_\_\_

c. columbia river \_\_\_\_\_

d. south carolina \_\_\_\_\_

e. pacific ocean \_\_\_\_\_

6. Diagram only the subject and verb. The subject and the verb have been bolded.

a. John ran home.

b. Tomorrow, I will finish my project.

c. Dark clouds covered the sky.

d. The **weatherman predicted** snow for tomorrow.

e. On top of the mountain, I could see the entire city.

- f. The bright **stars twinkled** above.
- g. A single **rose was** still on the bush.

h. The **boy laughed** loudly.

i. Her eyes snapped angrily.

j. The day is clear and bright.



The perfect rest, the good food, the soft turf, and gentle exercise soon began to tell on my condition and my spirits. I had a good constitution from my mother, and I was never strained when I was young, so that I had a better chance than many horses, who have been worked before they came to their full strength. During the winter my legs improved so much that I began to feel quite young again.

Black Beauty by Anna Sewell

Day 1	a.	Take the literature passage from dictation. spelling or punctuation errors.	Proofread, looking for any

b	20	list: perfect, ce, preferable	exercise,	condition,		

#### **Spelling Tip**

Words with the /shun/ sound are usually spelled -tion or -sion.

c. Write the following words, and underline the suffixes **-tion** and **-sion**. Say the words aloud as you write them.

-tion	-sion
condition	permission
mention	submission
vacation	admission
section	aversion
relation	depression
nation	tension
collection	session

d. How did you do with the punctuation in the dictation? Look at the first sentence of the literature passage. **Commas** are used to separate words or groups of words used in a series. *The perfect rest, the good food, the soft turf, and gentle exercise* are separated by commas.

The comma is used to separate words.

Ex: The celebration was unique, fun, and exciting.

The comma is used to separate phrases.

Ex: We are going to hike the trails, set up camp, and sleep under the stars.

Lesson 3

e.	Add	commas	to	the	follow	ing	sentences.
----	-----	--------	----	-----	--------	-----	------------

- 1) Sheryl sliced some apples oranges and bananas.
- 2) Don planted the seeds Mary watered them and the family enjoyed the harvest.
- f. Write a sentence naming at least three things. Remember the commas.
- g. There are several meanings for the word *constitution*. Look up the word in the dictionary. Remember to use the guide words at the top of the page to help you find a word quickly. **Guide words** tell you the first and last words listed on each page. What is the meaning of the word **constitution** as used in this paragraph?
- **Day 2** a. The first sentence of the literature passage tells you that Black Beauty experienced rest.
  - 1) What kind of rest?\_\_\_\_\_
  - 2) What kind of food?\_\_\_\_\_
  - 3) What kind of turf?\_\_\_\_\_
  - 4) What kind of exercise?\_\_\_\_\_

These words are called adjectives. An **adjective** is a word that modifies (changes the meaning of something in such a way as to limit it or make it more specific) a noun or pronoun.

**Note:** Her, the, a, an, Jerry's are special adjectives and will be covered in **2e**.

Adjectives answer the following questions:

What kind? How many? Which one? Whose?

Black Beauty Lesson 3

I am sure you have looked through the lens of a camera or a microscope. At first glance, what you see is blurry, but you adjust the lens and bring it into focus. This is what adjectives do for us. For example, the word *dog* doesn't bring a distinct picture to our minds. But if we read *small dog*, the picture becomes a little clearer. If we read *small, black, scruffy dog* the picture is sharper yet. While the subject and verb are the foundation of a sentence, the adjectives (or modifiers) help make the meaning of the sentence clearer and more interesting.

	sentence clearer and more interesting.	
b.	b. Look at the following sentences about <i>Black Beauty</i> . Underline the adjectives, and draw an arrow to the noun it describes. Write the question they answer.	
	What kind? How many? Which one? Whose?	
Ex	x: <u>Several</u> men boarded the train. how many	
1)	Her long, beautiful hair was streaming behind her back.	
2)	The sad day had come	
3)	Three weeks had passed after the conversation.	
4)	An old gentleman was riding with him	
c.	Look again at this sentence:	
	Her long, beautiful hair was streaming behind her back.	
	What separates the adjectives <i>long</i> and <i>beautiful</i> ?	

d. Add commas to the following sentences as needed.

Use a **comma** to separate two or more adjectives.

- 1) The man crept up the old squeaky stairs.
- 2) I met a kind elderly woman.
- 3) Heavy dark clouds covered the sky.

- e. In addition to the adjectives we have studied, there are three special types of adjectives that we use more than any others:
  - Articles a, an, the
  - Possessive nouns words like *Joe's, boy's, cats', men's*
  - Possessive pronouns -my, mine, your(s), his, her(s), its, our(s), their(s)
- f. Circle the articles in the following sentences. Draw a box around the possessive pronouns. Underline the possessive nouns.
  - 1) Her long, beautiful hair was streaming behind her back.
  - 2) The sad day had come.
  - 3) A droll smile came over Jerry's face.
  - 4) Three weeks had passed after the conversation.
  - 5) An old gentleman was riding with his wife.
- a. In the first sentence of the literature passage, the *turf* is said to be *soft*. If we were to compare it to another turf we could say it was *softer* than the other turf. If we compared it to several different turfs, we could say it was the *softest* turf.

Most adjectives can be compared using the suffix **-er** when comparing two things. This is called the **comparative form**. Use the suffix **-est** when comparing three or more things. This is called the **superlative form**. Most three or more syllable words use the words *more* or *most* to show comparisons.

```
Ex: clean – cleaner – cleanest excellent – more excellent – most excellent
```

Be careful. Some one-syllable words use *more* or *most*. Some adjectives may form their comparative and superlative either way.

```
Ex: fun - more fun - most fun
```

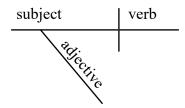
Write the comparative and superlative forms for the adjectives you found yesterday in **2b**.

**Note:** Some adjectives will not have a comparative or superlative form.

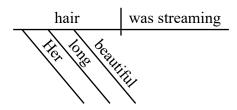
<b>Positive</b> Ex: small Ex: brilliant	<b>Comparative</b> small <b>er</b> more brilliant	<b>Superlative</b> small <b>est</b> most brilliant
1) long		
1) long		
2) beautiful		
3) sad		
4) old		
Three does not	have a comparative or superlati	ve form.
b. Write senten the listed wo	nces using the comparative and sords.	superlative forms for three of

- c. Review your spelling words.
- **Day 4** a. Adjectives are diagrammed on an angled line attached to the base line below the word modified. If there is more than one adjective, add another line.

**Note:** Always diagram articles, possessive pronouns, and possessive nouns as adjectives.



- b. Diagram only the subject, verb, and adjective in the following sentences. Words to be diagramed are bolded.
  - Ex: Her long, beautiful hair was streaming behind her.



- 1) The sad day had come.
- 2) A droll smile came over Jerry's face.

- 3) Three weeks had passed after the conversation.
- 4) An old gentleman was riding with him.

c. Read the following sentence:

A bright blue butterfly landed on the daisy.

A comma does not separate the adjectives *bright* and *blue*, because the words do not equally modify *butterfly*. To test words to see if they equally modify, try switching the words around or add *and* between the two adjectives.

Ex: A blue bright butterfly – does not sound right A blue and bright butterfly – does not sound right

Black Beauty Lesson 3

Also, when number words are used with another adjective, do **not** use a comma.

Ex: Five green frogs croaked in the pond.

Green five frogs – does not sound right Five and green frogs – does not sound right

- d. Add commas, as needed, to the following words:
  - 1) A fresh colorful vase brightened the room.
  - 2) Soft sweet music filled the air.
  - 3) Five hungry children stared at me.
  - 4) A shiny crisp apple sat by his plate.
- e. Using the sentences above, underline the subject once and underline the verb twice. Draw an arrow from the adjective to the noun it describes.
- f. Diagram only the subject, verb, and adjectives which are bolded. Remember to always diagram articles, possessive nouns, and possessive pronouns as adjectives.
- 1) A fresh, colorful vase brightened 2) Soft, sweet music filled the air. the room.

3) Five hungry children stared at me. 4) A shiny, crisp apple sat by his plate.

g. Spelling test	

- **Day 5** a. Using a separate piece of paper, take the literature passage from dictation.
  - b. Practice locating adjectives in your easy-readers. Which ones are articles? Which ones are possessive pronouns? Which ones are possessive nouns?
  - c. Write your own sentences with adjectives.
  - d. Choose skills from the *Review Activities*.
  - e. Say That Again!
    Write a summary of the following passage from *The Prince and the Pauper*:

Then all rose, and Tom Canty cried out:

"Now, O my king, take these regal garments back, and give poor Tom, thy servant, his shreds and remnants again."

The Lord Protector spoke up:

"Let the small varlet be stripped and flung into the Tower."

But the new king, the true king, said:

"I will not have it so. But for him I had not got my crown again – none shall lay a hand upon him to harm him. And as for thee, my good uncle, my Lord Protector, this conduct of thine is not grateful toward this poor lad, for I hear he hath made thee a duke" – the Protector blushed – "yet he was not a king; wherefore, what is thy fine title worth now? To-morrow you shall sue to me, through him, for its confirmation, else no duke, but a simple earl, shalt thou remain." Under this rebuke, his grace the Duke of Somerset retired a little from the front for the moment. The king turned to Tom, and said, kindly:

Black Beauty Lesson 3

"My poor boy, how was it that you could remember where I hid the Seal when I could not remember it myself?"
"Ah, my king, that was easy, since I used it divers days."
"Used it-yet could not explain where it was?"
"I did not know it was that they wanted. They did not describe it, your majesty."
"Then how used you it?"
The red blood began to steal up into Tom's cheeks, and he dropped his eyes and was silent.
"Speak up, good lad, and fear nothing," said the king. "How used you the Great Seal of England?"
Tom stammered a moment, in a pathetic confusion, then got it out:
"To crack nuts with!"

Lesson 3 Black Beauty

#### f. Enrichment


Crossword Puzzle

#### **Down**

- 1. the superlative form of *long*
- 2. the comparative form of sad
- 3. the comparative form of *long*

#### Across

- 4. the comparative form of beautiful
- 5. the superlative form of *old*
- 6. the comparative form of *old*
- 7. the superlative form of *sad*



Review Activities Lesson 3

## **Review Activities**

- 1. Underline the subject once and underline the verb twice.
  - a. Her white hair glistened.
  - b. Three little puppies whimpered.
  - c. The old lawnmower is working.
  - d. Tom's father laughed.
  - e. My gold watch broke.
- 2. Using the sentences above, diagram each word in every sentence. Diagram the subject, verb, and adjectives. Diagram pronouns, possessive nouns, and articles as adjectives.

- 3. Add capitalization and punctuation to the following:
  - a. mark had an appointment on friday with dr samuel e barthe.
  - b. I read the novel, war and peace.
  - c. marcy went to tennessee to see the fall colors of october.
  - d. diamond gave birth to six black and white puppies.
  - e. visiting yellowstone national park was unforgettable.
- 4. Add commas to the following:
  - a. The long cold winter dragged on for months.
  - b. Melissa added whole wheat pretzels glazed peanuts and fresh cashews to the party mix.
  - c. We saw monkeys swinging on ropes polar bears playing in the water and alligators basking in the sun.
  - d. The crippled old woman walked with a limp.
  - e. Russell drove up in his shiny new convertible.
- 5. Fill in the chart.

Positive	Comparative	<b>Superlative</b>
a. quiet _		
b. joyful _		
c. grand _		
d. serious _		
e. simple _		

# Assessment 1 (Lessons 1-3)

1.	Draw a vertical line between the complete subject and the complete predicate. Underline the simple subject once and the verb twice.
	a. The ploughboy came into our field.
	b. He ate blackberries.
	c. Then he threw rocks at us.
	d. We ran away.
	e. The master boxed his ears.
2.	Write the definition of a noun.
3.	Rewrite the following sentences, replacing appropriate pronouns for the underlined words:
	Harry was as clever at stable-work as a much older boy and always wanted to do what <u>Harry</u> could. Then Polly and Dolly used to come in the morning to help with the cab. There used to be a great deal of laughing between <u>Polly and Dolly</u> . It put Captain and Black Beauty in much better spirits than if <u>Captain and Black Beauty</u> had heard scolding words. <u>Harry, Polly, and Dolly's</u> father Jerry could not bear any careless waste of time and nothing made <u>Jerry</u> more angry than people who were always late.

4.	Underline the pronoun and circle its antecedent in the following sentence:
	Linda was so happy when she finally understood what had happened.
5.	Write three sentences with an action verb.
5.	Write three sentences with a state of being verb.
7.	Diagram only the simple subject and verb in the sentences in <b>1a-e</b> . Not every word will be diagrammed.

	1)
	<b>Comparative</b> Superlative
9.	Write the comparative and superlative form of each of the adjectives you underlined above.
	e. A gentle, sweet voice called to him.
	d. Two kind eyes looked up in the tree.
	c. A great crowd surrounded him.
	b. The good teacher was coming.
	a. The small man climbed up the tree.
	what questions the adjectives answer:

8. Underline the adjectives and circle the articles in the following sentences. Tell

10. Diagram only the simple subject, verb, and adjectives in the sentences in **8 a-e**. Not every word will be diagrammed.

3) \_\_\_\_\_\_

4) \_\_\_\_\_\_

5) \_\_\_\_\_\_

# POETRY UNIT



Poetry is an important part of your curriculum. Exploring poetry will increase your fluency and sensitivity to language in all your writing. You will develop self-confidence in writing and develop valuable problem solving skills as you explore figurative language and become aware of new relationships between people, things, and ideas.

Many of us are somewhat afraid of poetry, feeling we do not understand much of it. Take time during the next six weeks to read poetry aloud to each other, choosing poems that you understand and enjoy. You will "catch" each other's excitement as you share these favorites. Usually, at the end of each week, you will have the option of hearing recitations. Encourage each other to have something memorized to recite.

Throughout the *Poetry Unit*, write your poetry on a separate sheet of paper. Put these aside to use at the end of the unit. In Lesson 9, you will make a poetry booklet using the poetry you have written.

If you do not already have some books of poetry, go to the library and check out several to use during the following weeks or look for them on the Internet.

## **Poetry Appreciation**

1. Begin looking through the books of poetry you have collected.

Just as a song needs to be heard to be appreciated, poems also are written to appeal to the ear. Because of this you will find that you enjoy poetry more if you hear it. So read aloud to each other today.



Do you find a certain poet you like best?

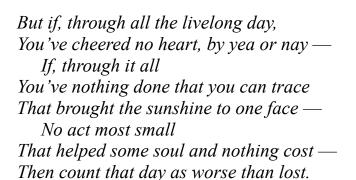
2. As you continue reading poetry aloud, you will discover poems you really like. It would be a good idea to begin memorizing them. This will help train your ear to the rhythm and beauty of poetry, and will also make these poems really yours for a lifetime.

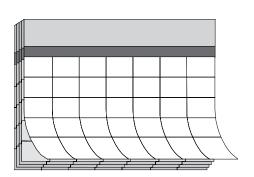
You may have difficulty choosing a poem to memorize. During this unit, there will be some suggested poems for you to memorize. You will usually be given two short poems or part of a longer poem. If you choose a long poem, you may wish to take two weeks to work on it instead of one. Remember, you may choose your own poem(s) or choose one or more of the suggested poems. The important thing is to work on memorizing throughout the week and be prepared to recite.

Here are the suggested poems for this week:

## Count that Day Lost by George Eliot

If you sit down at set of sun
And count the acts that you have done,
And, counting, find
One self-denying deed, one word
That eased the heart of him who heard,
One glance most kind
That fell like sunshine where it went —
Then you may count that day well spent.





Lesson 4 Poetry Unit

#### Can't by Edgar Guest

Can't is the worst word that's written or spoken;
Doing more harm here than slander and lies;
On it is many a strong spirit broken,
And with it many a good purpose dies.
It springs from the lips of the thoughtless each morning
And robs us of courage we need through the day;
It rings in our ears like a timely sent warning
And laughs when we falter and fall by the way.

Can't is the father of feeble endeavor,

The parent of terror and halfhearted work;

It weakens the efforts of artisans clever,

And makes of the toiler an indolent shirk.

It poisons the soul of the man with a vision,

It stifles in infancy many a plan;

It greets honest toiling with open derision

And mocks at the hopes and the dreams of a man.

Can't is a word none should speak without blushing;
To utter it should be a symbol of shame;
Ambition and courage it daily is crushing;
It blights a man's purpose and shortens his aim.
Despise it with all of your hatred of error;
Refuse it the lodgment it seeks in your brain;
Arm against it as a creature of terror,
And all that you dream of you someday shall gain.

Can't is the word that is foe to ambition,
An enemy ambushed to shatter your will;
Its prey is forever the man with a mission
And bows but to courage and patience and skill.
Hate it, with hatred that's deep and undying,
For once it is welcomed 'twill break any man;
Whatever the goal you are seeking, keep trying
And answer this demon by saying: "I can."

The following is only part of a longer poem. You may wish to learn all or part of it.

#### The Highwayman by Alfred Noyes

The wind was a torrent of darkness among the gusty trees,
The moon was a ghostly galleon tossed upon cloudy seas,
The road was a ribbon of moonlight over the purple moor—
And the highwayman came riding — riding — riding
The highwayman came riding, up to the old inn-door.

He'd a French cocked-hat on his forehead, a bunch of lace at his chin, A coat of the claret velvet, and breeches of brown doe-skin;
They fitted with never a wrinkle; his boots were up to the thigh!
And he rode with a jeweled twinkle,
His pistol butts a-twinkle,
His rapier hilt a-twinkle, under the jeweled sky.

- 3. Continue reading poetry aloud. Spend some time memorizing. If you have found a poet to be a favorite, learn something about his or her life.
- 4. Continue reading poetry aloud and memorizing. Practice reciting your poem using good expression.
- 5. Recitation Day. Follow these guidelines when giving a recitation.

## **Tips on Recitation**

- 1. Begin by stating the title and author of your poem.
- 2. No gum chewing allowed.
- 3. Stand straight and tall with hands to your side.
- 4. Look straight ahead; not at the floor.
- 5. Speak clearly and slowly.
- 6. Use good expression.

# **Imagery**

#### Day 1



a. **Imagery** is the use of vivid description to appeal to the reader's sense of sight, hearing, smell, taste, or touch. The pictures or sensations produced in the reader's mind are images of the real thing. The reader's imagination enables him to form these images in his mind.

Writers use **figurative language** in order to accomplish this imaging. We are going to focus on three types of figurative language:

- simile
- metaphor
- personification
- b. Read the following poem by Sir Walter Scott aloud.

The tear down childhood's cheek that flows Is like the dew-drop on the rose;
When next the summer breeze comes by And waves the bush, the flower is dry.



c. A **simile** gives an idea or image of something by comparing it to something else using the connecting word *like* or *as*.

Can you find the sim	ile in Sir Walter	Scott's poem?
----------------------	-------------------	---------------

d. Read the following poem aloud. This is the first verse of a longer poem.

**Hearth** by Peggy Bacon

A cat sat quaintly by the fire And watched the burning coals And watched the little flames aspire Like small decrepit souls.



e.	Find the simile.	

f. Write a sentence comparing two things using a simile.

Explain how they are similar.

g. Here are the suggested poems for this week's memorization:

#### What and Why and When And How and Where and Who

by Rudyard Kipling

I keep six honest serving-men
(They taught me all I knew);
Their names are What and Why and When
And How and Where and Who.
I send them over land and sea,
I send them east and west;
But after they have worked for me,
I give them all a rest.

I let them rest from nine till five,
For I am busy then,
As well as breakfast, lunch, and tea,
For they are hungry men.
But different folk have different views;
I know a person small—
She keeps ten million serving-men,
Who get no rest at all!
She sends 'em abroad on her own affairs,
From the second she opens her eyes—
One million Hows, two million Wheres,
And seven million Whys!

Lesson 5 Poetry Unit

#### A Narrow Fellow in the Grass by Emily Dickinson

A narrow fellow in the grass Occasionally rides; You may have met him, — did you not? His notice sudden is.

The grass divides as with a comb, A spotted shaft is seen; And then it closes at your feet And opens further on.



He loves a boggy acre,
A floor too cool for corn.
Yet when a child, and barefoot,
I more than once, at morn,

Have passed, I thought a whip-lash Unbraiding in the sun,— When stooping to secure it, it wrinkled, and was gone.

Several of nature's people I know, and they know me; I feel for them a transport Of cordiality —;

But never met this fellow, Attended or alone, Without a tighter breathing, And zero at the bone.

Here's part of a longer poem for you to try:

## The Spider and the Fly by Mary Howitt

"Will you walk into my parlor?" said the Spider to the Fly,
"Tis the prettiest little parlor that ever you did spy;
The way into my parlor is up a winding stair,
And I have many curious things to show when you are there."
"Oh no, no," said the little Fly, "to ask me is in vain;
For who goes up your winding stair can ne'er come down again."

"I'm sure you must be weary, dear, with soaring up so high; Will you rest upon my little bed?" said the Spider to the Fly. "There are pretty curtains drawn around, the sheets are fine and thin; And if you like to rest awhile, I'll snugly tuck you in!" "Oh no, no," said the little Fly, "for I've often heard it said They never, never wake again, who sleep upon your bed!"

Day 2	a. Today you will do some activities that will help you practice comparing
Day 2	things. Write simile sentence clues that describe by telling about the size,
	color, shape, smell, taste, weight, sound, or touch of an object. Try to wri
	more than one clue for each of the following objects. Remember, you wa
	to appeal to the reader's senses.
	Ex: apple
	I'm as hig as a croquet hall (size)

I'm as big as a croquet ball. (size)
I'm as red as a rose. (color)

- 1) pencil \_\_\_\_\_
- 2) shoe \_\_\_\_\_
- 3) marshmallow \_\_\_\_\_
- 4) glue \_\_\_\_\_
- b. Use similes to make your verbs more expressive.

Ex: The sailboats <u>bobbed</u> (action verb) on the lake *like* <u>bottle corks</u> (noun).

- 1) The rain \_\_\_\_\_ on the roof *like* \_\_\_\_\_.
- 2) The wind \_\_\_\_\_ in the trees *like* \_\_\_\_\_.
- 3) The cat \_\_\_\_\_\_ on the fence *like* \_\_\_\_\_.
- 4) The light \_\_\_\_\_ on the water *like*\_\_\_\_\_.
- c. Many similes that first come to mind are common sayings we hear quite often. For example, have you ever heard or said the following?

He's as brave as a lion.

She's as quiet as a mouse.

These are called **cliches**. A cliche is an overused expression or image. When writing poetry, try to avoid cliches.

- d. Using the following list of adjectives, write a common expression for each one, then try to write a fresh, new simile for each.
  - 1) soft as \_\_\_\_\_
  - 2) cute as \_\_\_\_\_\_
  - 3) cold as \_\_\_\_\_
  - 4) brave as \_\_\_\_\_
  - 5) white as
- e. If you have time, spend the rest of the time observing the figurative language in your poetry books.
- **Day 3** a. Yesterday you did some activities with similes. Today you will practice writing metaphor and personification.

Read the following poetry excerpt aloud:

My Bed is a Boat by Robert Louis Stevenson

My bed is a little boat; Nurse helps me in when I embark She girds me in my sailor's coat And starts me in the dark.




A **metaphor** is a comparison in which one thing is said to be another. A comparison is made by using any form of the verb *be* (being, been, is, am, are, was, were).

b. Find the metaphor in the previous poem.

c. Read the following poetry excerpt.

Flowers in Winter by John Greenleaf Whittier

How strange to greet, this frosty morn, In graceful counterfeit of flower, These children of the meadows, born Of sunshine and of showers!




An **implied metaphor** is a comparison that does not use any form of the verb be.

Can you find the implied metaphor? \_

d. Read the following poetry excerpt.

Nature, the gentlest mother by Emily Dickinson

Nature, the gentlest mother, Impatient of no child, The feeblest or the waywardest, Her admonition mild



e. What is the implied metaphor in this poem? Rewrite the implied metaphor as a metaphor.

f. We sometimes confuse simile and metaphor. The following example illustrates how we can write a basic comparison and express it as a simile, a metaphor, or an implied metaphor.

Ex: Her smile is like a light brightening my day. (simile)
Her smile is a light that brightens my day. (metaphor)
The light of her smile brightens my day. (implied metaphor)

g.	Write the following simile as a metaphor and an implied metaphor and label each appropriately:
	Her heart is like a garden.
h.	Using your work from 2a - d, rewrite some of your similes as complete sentences, and then write them again as a metaphor or implied metaphor.

**Day 4** a. Read the following poem, *Snow-flake* by Henry Wadsworth Longfellow.

Out of the bosom of the air,
Out of the cloud-folds of her garment shaken,
Over the woodlands brown and bare,
Over the harvest-fields forsaken,
Silent, and soft, and slow
Descends the snow.



**Personification** is comparing an object to a living thing. The writer is not saying "This is like this" but instead "This behaves like a person." Ex: The wind *muttered* through the quiet oaks.

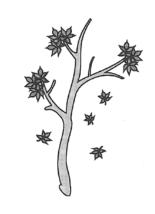
b. Find the personification used in the poem above.

c. Read the following poem.

**Autumn** by Emily Dickinson

The morns are meeker than they were, The nuts getting brown; The berry's cheek is plumper, The rose is out of town.

The maple wears a gayer scarf, The field a scarlet gown. Lest I should be old-fashioned, I'll put a trinket on.



d. Find examples of personification in "Autumn."

- e. Look at the following statements:
  - 1) The stairs made noise.
  - 2) A sparrow flew by.
  - 3) The tree *covered* the boy.
  - 4) The light *came* through the trees.

Pretend that each of these things move or talk or act like a person. Change the italicized words to show the object acting like a person. Ex: The stairs *groaned*.

f.	Find examples of a metaphor and personification in your poetry reading today.


Day 5 Most of the poetry you have been reading probably rhymed. The poems you write today will not. Concentrate on word images by using simile, metaphor, or personification as studied during the last few days.

Choose one or more of the following "poem starters":

a. Choosing one subject, write a poem that uses similes that appeal to at least three senses. Use a separate sheet of paper. Illustrate your poem.

Ex:

While walking on the shore one day
The air smelled sharp <u>like tar</u>, (smell)
And the sand shone <u>like a heap of gold</u> (sight)
As it sparkled from afar.
The waves broke in upon the beach
<u>Like an angry lion's roar</u>, (hearing)
Then tiptoed quietly back out
Only to return once more.



b. Write a poem from an object's point of view. Show what the object may think and how it may feel.

Ex:

I am short and very stout, with legs bowed at the knee.
I'm often pushed and moved about, and people stand on me.
I make a handy foot rest.
I do not jump or bark,
But when it's night beware lest you trip on me in the dark.



This poem was written from a stool's point of view.

c. Choose a color and write a poem describing it using a simile and/or a metaphor.

Ex:

Purple is a mighty King, (metaphor) with scepter and glowing crown.

While Pink is like a pretty queen, (simile) with soft and flowing gown.

d. Choose an activity you are familiar with (playing football, sailing, playing a musical instrument, horseback riding, etc.) and write a poem describing how you feel when you are doing the activity.

Ex:

#### **Basketball**

*The whistle blows* The referee throws The ball up in the air. The players jump. We hear a thump, And the ball flies over there. *The players fall.* They pass the ball. They all are in a sweat. Some people cheer, While others sneer, As the ball goes through the net. The game is done. One side has won. The teams shake hands together. What fun is had. We all are glad For a ball made out of leather.

